Energy Performance Certificate



Flat 19 Stanley Court, 1, Woodfield Road, LONDON, W5 1SL

Dwelling type:	Mid-floor flat		
Date of assessment:	03	November	2014
Date of certificate:	04	November	2014

Reference number: Type of assessment: Total floor area: 8554-6029-7959-7417-7906 RdSAP, existing dwelling 42 m²

Use this document to:

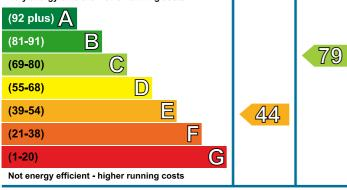
- Compare current ratings of properties to see which properties are more energy efficient
- Find out how you can save energy and money by installing improvement measures

Estimated energy costs of dwelling for 3 years:			£ 2,712	
Over 3 years you could save			£ 1,734	
Estimated energy costs of this home				
	Current costs	Potential costs	Potential future savings	
Lighting	£ 174 over 3 years	£ 96 over 3 years		
Heating	£ 1,224 over 3 years	£ 549 over 3 years	You could	
Hot Water	£ 1,314 over 3 years	£ 333 over 3 years	save £ 1,734	
Totals	£ 2,712	£ 978	over 3 years	

These figures show how much the average household would spend in this property for heating, lighting and hot water. This excludes energy use for running appliances like TVs, computers and cookers, and any electricity generated by microgeneration.

Energy Efficiency Rating

Very energy efficient - lower running costs



Current Potential

The graph shows the current energy efficiency of your home.

The higher the rating the lower your fuel bills are likely to be.

The potential rating shows the effect of undertaking the recommendations on page 3.

The average energy efficiency rating for a dwelling in England and Wales is band D (rating 60).

Top actions you can take to save money and make your home more efficient

Recommended measures	Indicative cost	Typical savings over 3 years	Available with Green Deal
1 Cavity wall insulation	£500 - £1,500	£ 413	\bigcirc
2 Low energy lighting for all fixed outlets	£30	£ 56	
3 Fan assisted storage heaters and dual immersion cylinder	£600 - £800	£ 1,262	\bigcirc

To find out more about the recommended measures and other actions you could take today to save money, visit **www.direct.gov.uk/savingenergy** or call **0300 123 1234** (standard national rate). The Green Deal may allow you to make your home warmer and cheaper to run at no up-front cost.

Flat 19 Stanley Court, 1, Woodfield Road, LONDON, W5 1SL

04 November 2014 RRN: 8554-6029-7959-7417-7906

Energy Performance Certificate

Summary of this home's energy performance related features

Element	Description	Energy Efficiency
Walls	Cavity wall, as built, no insulation (assumed)	$\bigstar \bigstar \clubsuit \clubsuit \clubsuit$
Roof	(another dwelling above)	—
Floor	(other premises below)	—
Windows	Fully double glazed	★★★☆
Main heating	Room heaters, electric	$\bigstar \textcircled{2} \textcircled{2} \textcircled{2} \textcircled{2} \textcircled{2} \textcircled{2} \textcircled{2} \textcircled{2}$
Main heating controls	No thermostatic control of room temperature	$\bigstar \bigstar \pounds \clubsuit \pounds$
Secondary heating	None	—
Hot water	Electric immersion, standard tariff	$\bigstar \circlearrowright \circlearrowright \circlearrowright \circlearrowright$
Lighting	No low energy lighting	$\bigstar \circlearrowright \circlearrowright \circlearrowright \circlearrowright$

Current primary energy use per square metre of floor area: 434 kWh/m² per year

The assessment does not take into consideration the physical condition of any element. 'Assumed' means that the insulation could not be inspected and an assumption has been made in the methodology based on age and type of construction.

See addendum on the last page relating to items in the table above.

Low and zero carbon energy sources

Low and zero carbon energy sources are sources of energy that release either very little or no carbon dioxide into the atmosphere when they are used. Installing these sources may help reduce energy bills as well as cutting carbon. There are none provided for this home.

Opportunity to benefit from a Green Deal on this property

The Green Deal may enable owners and occupiers to make improvements to their property to make it more energy efficient. Under a Green Deal, the cost of the improvements is repaid over time via a credit agreement. Repayments are made through a charge added to the electricity bill for the property. To see which improvements are recommended for this property, please turn to page 3. You can choose which improvements you want to install and ask for a quote from an authorised Green Deal provider. They will organise installation by an authorised Green Deal installer. If you move home, the responsibility for paying the Green Deal charge under the credit agreement passes to the new electricity bill payer.

For householders in receipt of income-related benefits, additional help may be available.

To find out more, visit www.direct.gov.uk/savingenergy or call 0300 123 1234.



Flat 19 Stanley Court, 1, Woodfield Road, LONDON, W5 1SL

04 November 2014 RRN: 8554-6029-7959-7417-7906

Recommendations

The measures below will improve the energy performance of your dwelling. The performance ratings after improvements listed below are cumulative; that is, they assume the improvements have been installed in the order that they appear in the table. Further information about the recommended measures and other simple actions you could take today to save money is available at **www.direct.gov.uk/savingenergy**. Before installing measures, you should make sure you have secured the appropriate permissions, where necessary. Such permissions might include permission from your landlord (if you are a tenant) or approval under Building Regulations for certain types of work.

Measures with a green tick \bigcirc are likely to be fully financed through the Green Deal since the cost of the measures should be covered by the energy they save. Additional support may be available for homes where solid wall insulation is recommended. If you want to take up measures with an orange tick \bigcirc , be aware you may need to contribute some payment up-front.

Recommended measures	Indicative cost	Typical savings per year	Rating after improvement	Green Deal finance
Cavity wall insulation	£500 - £1,500	£ 138	E52	\bigcirc
Low energy lighting for all fixed outlets £30		£ 19	E54	
Fan assisted storage heaters and dual immersion cylinder £600 -		£ 421	C 79	Ø

Alternative measures

There are alternative measures below which you could also consider for your home.

- External insulation with cavity wall insulation
- Biomass boiler (Exempted Appliance if in Smoke Control Area)
- Air or ground source heat pump
- Micro CHP

Choosing the right package

Visit **www.epcadviser.direct.gov.uk**, our online tool which uses information from this EPC to show you how to save money on your fuel bills. You can use this tool to personalise your Green Deal package.

Green Deal package	Typical annual savings
Cavity wall insulation	Total savings of £551
Electricity/gas/other fuel savings	£551 / £0 / £0

Directgov Public services all in one place

You could finance this package of measures under the Green Deal. It could **save you £551 a year** in energy costs, based on typical energy use. Some or all of this saving would be recouped through the charge on your bill. Flat 19 Stanley Court, 1, Woodfield Road, LONDON, W5 1SL

04 November 2014 RRN: 8554-6029-7959-7417-7906

About this document

The Energy Performance Certificate for this dwelling was produced following an energy assessment undertaken by a qualified assessor, accredited by Stroma Certification. You can get contact details of the accreditation scheme at www.stroma.com, together with details of their procedures for confirming authenticity of a certificate and for making a complaint. A copy of this EPC has been lodged on a national register. It will be publicly available and some of the underlying data may be shared with others for compliance and marketing of relevant energy efficiency information. The Government may use some of this data for research or statistical purposes. Green Deal financial details that are obtained by the Government for these purposes will <u>not</u> be disclosed to non-authorised recipients. The current property owner and/or tenant may opt out of having their information shared for marketing purposes.

Assessor's accreditation number:	STRO020157
Assessor's name:	Mr Adam Morse DEA
Phone number:	07913372102
E-mail address:	adam@clockworkenergyltd.co.uk
Related party disclosure:	No related party

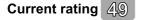
Further information about Energy Performance Certificates can be found under Frequently Asked Questions at **www.epcregister.com**.

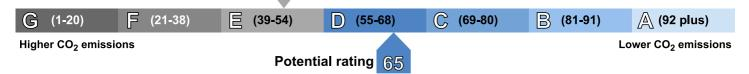
About the impact of buildings on the environment

One of the biggest contributors to global warming is carbon dioxide. The energy we use for heating, lighting and power in homes produces over a quarter of the UK's carbon dioxide emissions.

The average household causes about 6 tonnes of carbon dioxide every year. Based on this assessment, your home currently produces approximately 3.2 tonnes of carbon dioxide every year. Adopting the recommendations in this report can reduce emissions and protect the environment. If you were to install these recommendations you could reduce this amount by 1.0 tonnes per year. You could reduce emissions even more by switching to renewable energy sources.

The environmental impact rating is a measure of a home's impact on the environment in terms of carbon dioxide (CO_2) emissions. The higher the rating the less impact it has on the environment.





Your home's heat demand

For most homes, the vast majority of energy costs derive from heating the home. Where applicable, this table shows the energy that could be saved in this property by insulating the loft and walls, based on typical energy use (shown within brackets as it is a reduction in energy use).

Heat demand	Existing dwelling	Impact of loft insulation	Impact of cavity wall insulation	Impact of solid wall insulation
Space heating (kWh per year)	2,821	N/A	(952)	N/A
Water heating (kWh per year)	3,028			