# **Energy Performance Certificate**



#### Flat 11, 1, Duke Street, LEICESTER, LE1 6WB

Dwelling type:	Mid-floor flat
Date of assessment:	25 June 2012
Date of certificate:	25 June 2012

Reference number: Type of assessment: Total floor area: 8672-6626-5000-8845-6926 RdSAP, existing dwelling 56 m<sup>2</sup>

### Use this document to:

- Compare current ratings of properties to see which properties are more energy efficient
- Find out how you can save energy and money by installing improvement measures

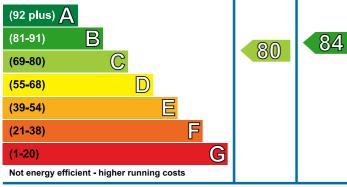
Estimated energy costs of dwelling for 3 years:		£1,035		
Over 3 years you could save		£210		
Estimated energy costs of this home				
	Current costs	Potential costs	Potential future savings	
Lighting	£186 over 3 years	£117 over 3 years		
Heating	£477 over 3 years	£375 over 3 years	You could	
Hot Water	£372 over 3 years	£333 over 3 years	save £210	
Totals	£1,035	£825	over 3 years	

These figures show how much the average household would spend in this property for heating, lighting and hot water. This excludes energy use for running appliances like TVs, computers and cookers, and any electricity generated by microgeneration.

Current | Potential

# **Energy Efficiency Rating**

Very energy efficient - lower running costs



The graph shows the current energy efficiency of your home.

The higher the rating the lower your fuel bills are likely to be.

The potential rating shows the effect of undertaking the recommendations on page 3.

The average energy efficiency rating for a dwelling in England and Wales is band D (rating 60).

### Top actions you can take to save money and make your home more efficient

Recommended measures	Indicative cost	Typical savings over 3 years	Available with Green Deal
1 Low energy lighting for all fixed outlets	£60	£54	
2 Fan-assisted storage heaters	£900 - £1,200	£153	$\bigcirc$

To find out more about the recommended measures and other actions you could take today to save money, visit **www.direct.gov.uk/savingenergy** or call **0300 123 1234** (standard national rate). When the Green Deal launches, it may allow you to make your home warmer and cheaper to run at no up-front cost.

**Energy Performance Certificate** 

# Summary of this home's energy performance related features

Element	Description	Energy Efficiency
Walls	Solid brick, as built, insulated (assumed)	<b>★★★</b> ☆
Roof	(another dwelling above)	-
Floor	(other premises below)	-
Windows	Fully double glazed	<b>★★★</b> ☆
Main heating	Room heaters, electric	$\bigstar\bigstar \bigstar \bigstar \bigstar$
Main heating controls	Programmer and appliance thermostats	$\bigstar \bigstar \bigstar \bigstar$
Secondary heating	None	-
Hot water	Electric immersion, off-peak	$\bigstar\bigstar \bigstar \bigstar \bigstar$
Lighting	Low energy lighting in 20% of fixed outlets	$\bigstar\bigstar \bigstar \clubsuit$

Current primary energy use per square metre of floor area: 185 kWh/m<sup>2</sup> per year

The assessment does not take into consideration the physical condition of any element. 'Assumed' means that the insulation could not be inspected and an assumption has been made in the methodology based on age and type of construction.

### Low and zero carbon energy sources

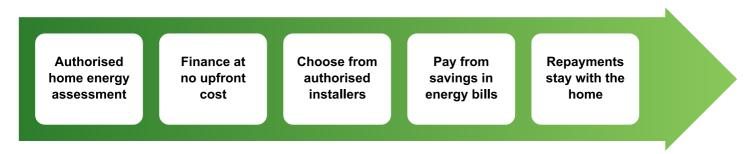
Low and zero carbon energy sources are sources of energy that release either very little or no carbon dioxide into the atmosphere when they are used. Installing these sources may help reduce energy bills as well as cutting carbon. There are none provided for this home.

# **Opportunity to benefit from a Green Deal on this property**

When the Green Deal launches, it may enable tenants or owners to improve the property they live in to make it more energy efficient, more comfortable and cheaper to run, without having to pay for the work upfront. To see which measures are recommended for this property, please turn to page 3. You can choose which measures you want and ask for a quote from an authorised Green Deal provider. They will organise installation by an authorised installer. You pay for the improvements over time through your electricity bill, at a level no greater than the estimated savings to energy bills. If you move home, the Green Deal charge stays with the property and the repayments pass to the new bill payer.

For householders in receipt of income-related benefits, additional help may be available.

To find out more, visit www.direct.gov.uk/savingenergy or call 0300 123 1234.



# Flat 11, 1, Duke Street, LEICESTER, LE1 6WB25 June 2012RRN: 8672-6626-5000-8845-6926

# **Recommendations**

The measures below will improve the energy performance of your dwelling. The performance ratings after improvements listed below are cumulative; that is, they assume the improvements have been installed in the order that they appear in the table. Further information about the recommended measures and other simple actions you could take today to save money is available at **www.direct.gov.uk/savingenergy**. Before installing measures, you should make sure you have secured the appropriate permissions, where necessary. Such permissions might include permission from your landlord (if you are a tenant) or approval under Building Regulations for certain types of work.

Measures with a green tick of are likely to be fully financed through the Green Deal, when the scheme launches, since the cost of the measures should be covered by the energy they save. Additional support may be available for homes where solid wall insulation is recommended. If you want to take up measures with an orange tick of, be aware you may need to contribute some payment up-front.

Recommended measures	Indicative cost	Typical savings per year	Rating after improvement	Green Deal finance
Low energy lighting for all fixed outlets	£60	£18	B81	
Fan-assisted storage heaters	£900 - £1,200	£51	<b>B</b> 84	Ø

### Alternative measures

There are alternative measures below which you could also consider for your home.

- Biomass boiler (Exempted Appliance if in Smoke Control Area)
- Air or ground source heat pump

# Choosing the right package

Visit **www.epcadviser.direct.gov.uk**, our online tool which uses information from this EPC to show you how to save money on your fuel bills. You can use this tool to personalise your Green Deal package.



Public services all in one place

Green Deal package	Typical annual savings
Fan assisted storage heaters	Total savings of £44
Electricity/gas/other fuel savings	£44 / £0 / £0

You could finance this package of measures under the Green Deal. It could **save you £44 a year** in energy costs, based on typical energy use. Some or all of this saving would be recouped through the charge on your bill.

# Flat 11, 1, Duke Street, LEICESTER, LE1 6WB 25 June 2012 RRN: 8672-6626-5000-8845-6926

**Energy Performance Certificate** 

# About this document

The Energy Performance Certificate for this dwelling was produced following an energy assessment undertaken by a qualified assessor, accredited by Northgate Information Solutions. You can get contact details of the accreditation scheme at http://www.northgate-dea.co.uk/, together with details of their procedures for confirming authenticity of a certificate and for making a complaint. A copy of the certificate has been lodged on a national register. It will be publicly available and some of the underlying data may be shared with others for the purposes of research, compliance and direct mailing of relevant energy efficiency information. The current property owner and/or tenant may opt out of having this information disclosed.

Assessor's accreditation number:	NGIS801747
Assessor's name:	Thomas Lister
Phone number:	07595 998084
E-mail address:	orbitalsurveyors@hotmail.co.uk
Related party disclosure:	No related party

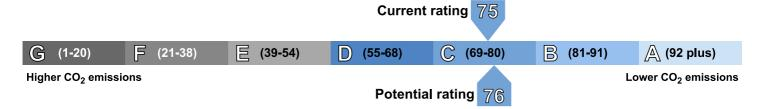
Further information about Energy Performance Certificates can be found under Frequently Asked Questions at **www.epcregister.com**.

### About the impact of buildings on the environment

One of the biggest contributors to global warming is carbon dioxide. The energy we use for heating, lighting and power in homes produces over a quarter of the UK's carbon dioxide emissions.

The average household causes about 6 tonnes of carbon dioxide every year. Based on this assessment, you home currently produces approximately 1.8 tonnes of carbon dioxide every year. You could reduce emissions by switching to renewable energy sources.

The environmental impact rating is a measure of a home's impact on the environment in terms of carbon dioxide  $(CO_2)$  emissions. The higher the rating the less impact it has on the environment.



# Your home's heat demand

For most homes, the vast majority of energy costs derive from heating the home. Where applicable, this table shows the energy that could be saved in this property by insulating the loft and walls, based on typical energy use (shown within brackets as it is a reduction in energy use).

Heat demand	Existing dwelling	Impact of loft insulation	Impact of cavity wall insulation	Impact of solid wall insulation
Space heating (kWh per year)	1,361	N/A	N/A	N/A
Water heating (kWh per year)	1,681			